



2010 Rental Market Study

Presentation to Florida Housing Finance Corporation Board of Directors

Anne Ray

Florida Housing Data Clearinghouse Shimberg Center for Housing Studies, University of Florida

October 22, 2010

2010 Rental Market Study

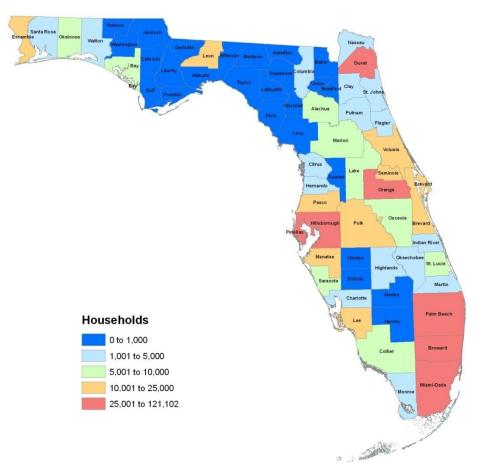
- Rental Housing Needs
- Special Needs Populations
 - Homeless
 - Farmworkers
 - Fishing Workers
- Preservation

Rental Housing Needs: Summary

- Low-income: <=60% AMI
- Cost burdened: Paying >40% of income for rent
- 2010: 618,814 low-income, cost burdened renter households
- 2013: 637,764 households

Rental Housing Needs: County Location

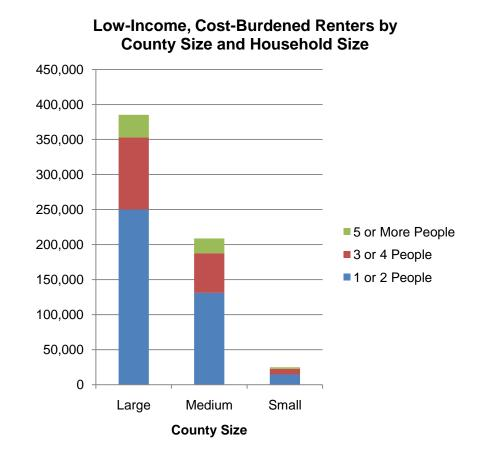
- 62% of cost burdened, low income renter households are in large counties
- 34% are in medium counties
- 4% in small counties



Low Income Cost Burdened Renter Households

Rental Housing Needs: Household Size

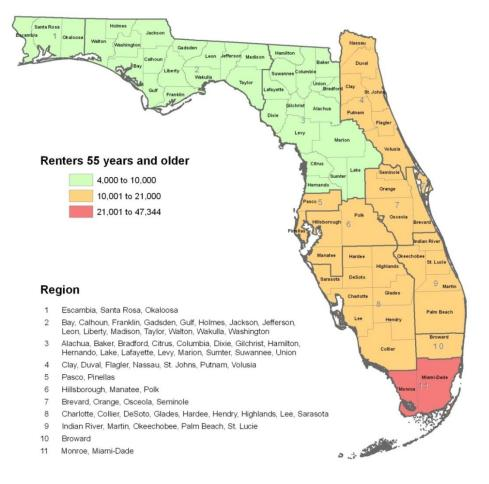
 Most households in need are 1-2 person, especially in large counties



Rental Housing Needs: Elderly Households

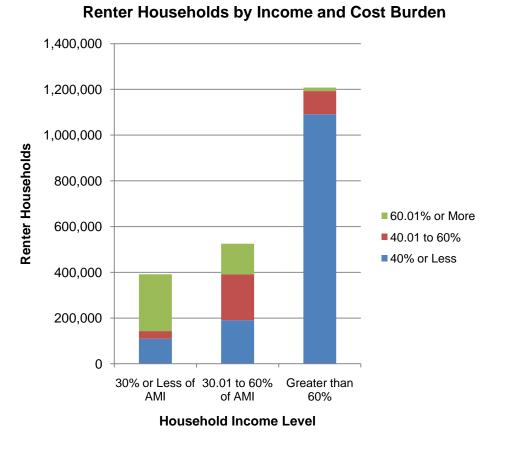
- Miami-Dade/Monroe Counties have the highest percentage of elderly households (38%)
- Central Panhandle has the lowest (19%)

Elderly Low Income Cost Burdened Households by PSA



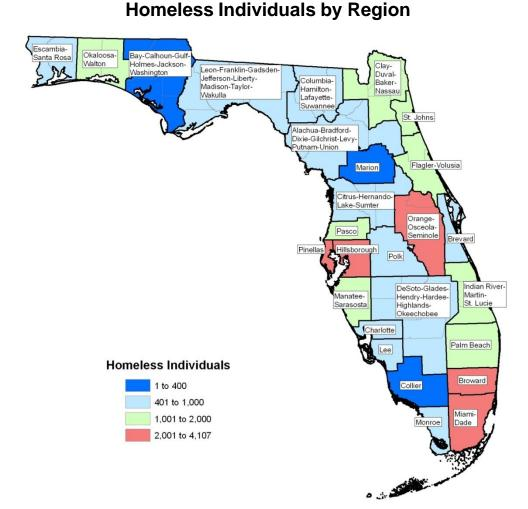
Rental Housing Needs: ELI Households

- 73% of ELI (<30% AMI) households are costburdened
- 63% of ELI households pay more than 60% of income for rent



Special Needs Populations: Homelessness

 34,432 homeless individuals (single adults, unaccompanied youth, married couples)

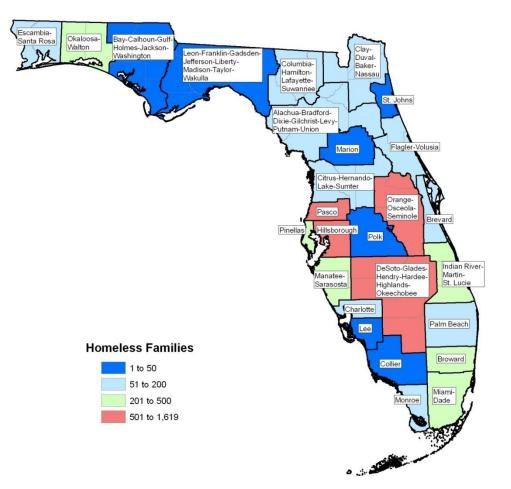




Special Needs Populations: Homelessness

• 7,751 homeless families with children

Homeless Families by Region



Special Needs Populations: Farmworkers

- 115,000 farmworkers live in Florida
- Florida needs 28,698 beds for unaccompanied workers and 27,790 family units for accompanied farmworkers
- 2/3 of unaccompanied workers and 1/5 of accompanied workers need housing with rent <=\$500

Special Needs Populations: Fishing Workers

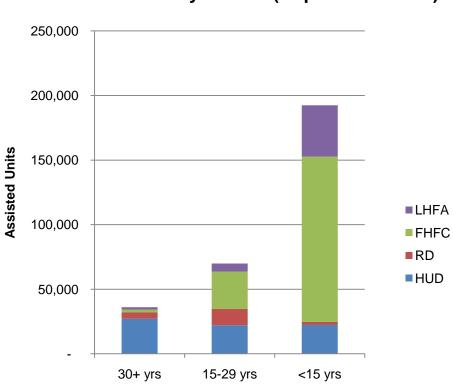
- Florida has 522 low-income, cost-burdened renter households with a fishing worker
- 63% of these households are 1-2 person
- Data not yet available on effects of Gulf oil spill

Preservation: Funders

 HUD largest funder of 30+ year old units (82%)

FHDC

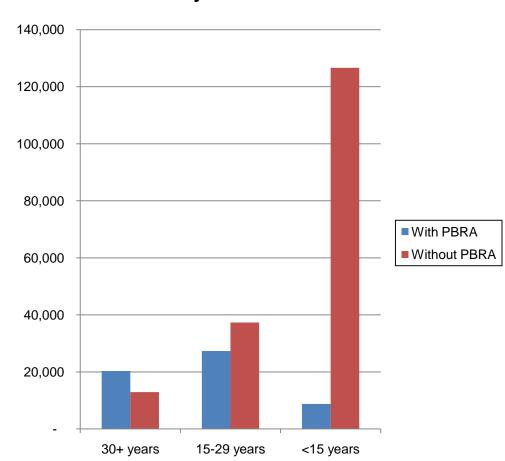
 Florida Housing largest funder of 15-29 year old units (45%)



Assisted Units by Funder (Duplicated Count)

Preservation : Rental Assistance

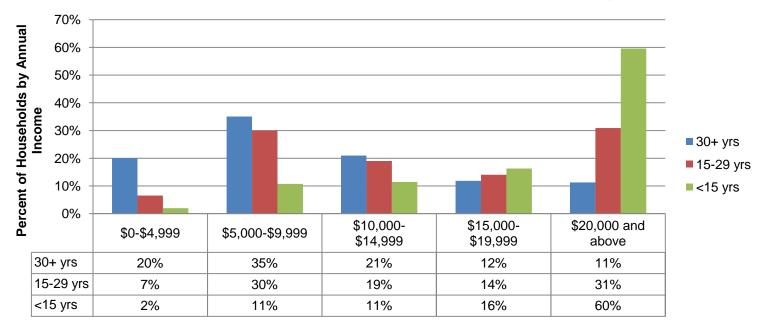
 Project-based Rental Assistance (PBRA) in 61% of 30+ year old units and 42% of 15-29 year old units



Assisted Units by Rental Assistance Status

Preservation : Tenant Income

- Average tenant income, 30+ year old units: \$11,335/yr
- Average tenant income, 15-29 year old units: \$16,584/yr
- Average tenant income, <15 year old units: \$22,819



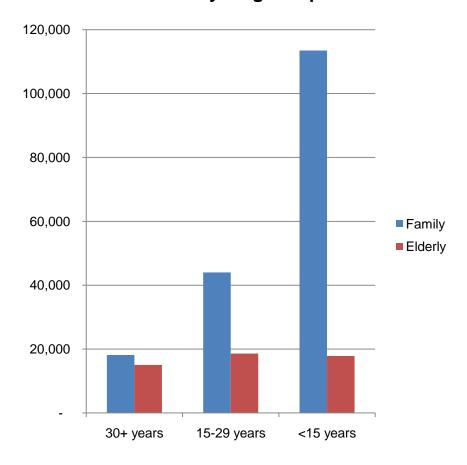
Tenant Households by Income and Property Age

Preservation : Elderly Housing

 2/3 of elderly units are 15+ years old, compared to 1/3 of family units

FHDC

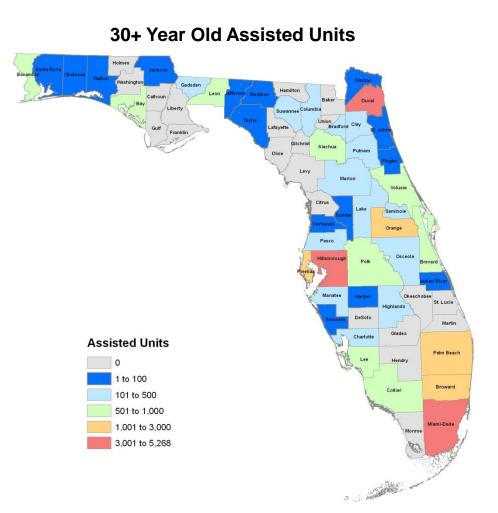
 86% of units in 15-29 year old elderly properties have PBRA, compared to 53% of 30+ year old and 37% of < 15 year old



Assisted Units by Target Population

Preservation: County Location

- 64% of 30+ year old units in large counties
- Many smaller RD properties in small & medium counties



Preservation: Expiring Subsidies

- 220 properties with 21,998 assisted units have HUD rental assistance contracts expiring 2010-2017; can renew
- 32 properties with 3,987 assisted units have HUD mortgages or state financing expiring 2010-2017; can't renew without refinancing

For Further Research

- Available/Affordable rental unit analysis
- Identifying preserved properties
- Understanding lost properties

Links and Contact

• Florida Housing Data Clearinghouse:

- http://www.flhousingdata.shimberg.ufl.edu
- http://www.shimberg.ufl.edu

Rental Market Study:

- http://flhousingdata.shimberg.ufl.edu/shimberg_pub_presentation.html
- http://apps.floridahousing.org/StandAlone/FHFC_ECM/ContentPage.aspx?PAGE=0055#Rental

Contact information:

Anne Ray 352-273-1195 aray@ufl.edu